

# Agilent 85024A High Frequency Probe 300 kHz to 3 GHz

Product Overview



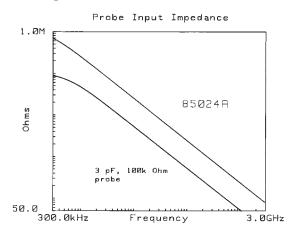


**Excellent probing capability for demanding applications** 



## **Extend high frequency probing applications**

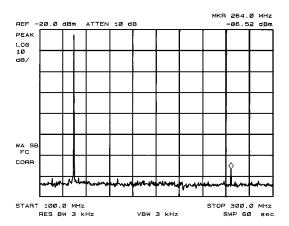
The Agilent Technologies 85024A high frequency probe offers excellent performance. The probe employs a GaAs IC to obtain extremely low input capacitance of only 0.7 pF shunted by 1 M $\Omega$  of resistance. Because of this low input capacitance, high frequency probing is possible without adversely loading the circuit under test. Also, the 1 M $\Omega$  shunt resistance guarantees minimal circuit loading at lower frequencies. Since the probe has excellent sensitivity, it is well-suited for use with analyzers offering exceptional dynamic range. The 85024A is an excellent accessory for high frequency test equipment, especially Agilent RF network or spectrum analyzers which supply probe power from the front panel.



Probe with less error due to higher input impedance. For example, in a 50 ohm system at 500 MHz, the 85024A presents 455 ohms which produces a 10% signal loss from loading effects, while a 3 pF, 100 k $\Omega$  probe presents 106 ohms causing a 32% signal loss.

#### **Spectrum analysis**

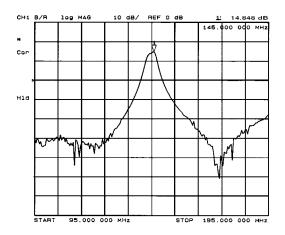
Troubleshooting RF and IF signal paths to identify problem areas in a system is convenient and accurate with an 85024A and a spectrum analyzer. Measurements of frequency, power, modulation, distortion, conversion loss, and spectral purity are possible within a circuit. High sensitivity and low distortion levels ensure the probe's ability to detect small signals or search for spurious responses. In fact, the sensitivity of most 85024A applications is limited only by the noise floor of the spectrum analyzer itself. Add a tracking generator to easily perform swept in-circuit measurements.



Troubleshoot IF paths for low level spurious responses.

## **Network analysis**


When used with a network analyzer, this versatile probe makes it easy to measure the gain, attenuation, phase linearity, or group delay of individual circuit stages. Also, investigate multi-stage circuits to rapidly determine the location of faults in a system. Low input capacitance and high shunt resistance minimizes the loading to the circuit under test. Excellent frequency response and unity gain of the Agilent 85024A guarantee high accuracy in swept measurements.



Excellent flatness maintains accuracy in swept measurements.

## **Advanced Design**

Simplicity and reliability are inherent in the design of the 85024A. The front end was designed using a custom GaAs IC to provide low input capacitance. A retractable metal sleeve protects the probe from physical damage to the tip when not in use and, more importantly, from electrostatic discharge (ESD) damage to the probe. By retracting the metal sleeve, the user establishes himself at the same potential as the high frequency probe. Thus, it may be handled with less possibility of electrostatic damage. Finally, the entire probe front end is easily disassembled for quick replacement in the field.



A replaceable state-of-the-art GaAs IC provides high performance and extends the lifetime of the 85024A.

# **Compatible with Many Agilent Instruments**

Direct compatibility with many RF analyzers further leverages the performance and flexibility of the 85024A high frequency probe. Spectrum analyzers that supply probe power from the front panel include the Agilent E444xA PSA Series high performance spectrum analyzers, E44xxB ESA Series portable spectrum analyzers, and 8560 Series, as well as the 8590 and 71100 Series. Network analyzers like the 4395, 871x, 875x, 872x, and PNA Series are also directly compatible. In addition, utilize the high frequency probe with other instruments by making use of an external probe power supply like the Agilent 11899A.

## **Specifications**

(Terminated with 11880-60001 Type-N Adapter)

**Specifications** describe the warranted performance over the temperature range of  $25^{\circ}$  C  $\pm 5^{\circ}$  C (except where noted). **Supplemental characteristics** are intended to provide information useful in applying the instrument by giving unwarranted performance parameters. These are denoted as "typical," "nominal," or "approximate."

 $\begin{array}{ll} \mbox{Input capacitance (at 500 MHz)} & <0.7 \mbox{pF (nominal)} \\ \mbox{Input resistance} & 1 \mbox{ } M\Omega \mbox{ (nominal)} \\ \end{array}$ 

**Bandwidth** 300 kHz to 3 GHz (nominal)

 $\begin{tabular}{lll} \mbox{Usable to 100 kHz} \\ \mbox{Average gain} & \mbox{0 dB} \pm 1.25 \mbox{ dB} \\ \end{tabular}$ 

Average gain is defined as the average of the maximum and minimum gains over the frequency range of 300 kHz to 1 GHz (maximum gain + minimum gain)/2.

Frequency response (relative to Average Gain):

Average noise level < 1 mV, 10 Hz to 10 MHz

Input voltage for < 1 dB compression 0.3 V

# **Supplemental Characteristics**

Noise figure

Maximum safe input

Probe alone  $\pm 1.5$  V peak RF,  $\pm 50$  V DC Probe with 10:1 divider  $\pm 15$  V peak RF,  $\pm 200$  V DC

10:1 divider characteristics

 $\begin{array}{ll} \mbox{Input capacitance} & < 0.7 \ \mbox{pF} \\ \mbox{Input resistance} & 1 \ \mbox{M}\Omega \\ \mbox{Input voltage for 1 dB compression} & 3 \ \mbox{V} \end{array}$ 

Power

Supplied by certain Agilent instruments or

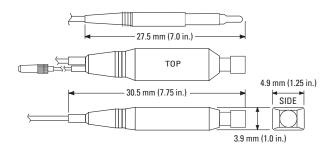
Agilent 11899A probe power supply +15 V/130 mA, -12.6 V/45 mA

 Weight
 Net 0.255 kg (0.563 lb),

 Shipping 1.49 kg (3.3 lb)

 Dimensions
 Probe assembly length

 1245 mm (49 in)



#### Other Accessories

11899A Probe power supply

10218A Probe to BNC male adapter

(recommended for use with the

8590 Series)

#### Accessories Furnished with the 85024A

11880-60001 Type-N male adapter

11881-60001 10:1 divider

01123-61302 2.5-inch ground lead 5060-0549 Spanner tip Assembly 8710-1806 Probe tip nut driver

10229A Hook tip

> 30 mil Spare probe tips 12 mil Spare probe tips





#### www.agilent.com/find/emailupdates

Get the latest information on the products and applications you select.



### www.agilent.com/find/agilentdirect

Quickly choose and use your test equipment solutions with confidence.

## www.agilent.com

Agilent Technologies' Test and Measurement Support, Services, and Assistance Agilent Technologies aims to maximize the value you receive, while minimizing your risk and problems. We strive to ensure that you get the test and measurement capabilities you paid for and obtain the support you need. Our extensive support resources and services can help you choose the right Agilent products for your applications and apply them successfully. Every instrument and system we sell has a global warranty. Two concepts underlie Agilent's overall support policy: "Our Promise" and "Your Advantage."

#### **Our Promise**

Our Promise means your Agilent test and measurement equipment will meet its advertised performance and functionality. When you are choosing new equipment, we will help you with product information, including realistic performance specifications and practical recommendations from experienced test engineers. When you receive your new Agilent equipment, we can help verify that it works properly and help with initial product operation.

#### Your Advantage

Your Advantage means that Agilent offers a wide range of additional expert test and measurement services, which you can purchase according to your unique technical and business needs. Solve problems efficiently and gain a competitive edge by contracting with us for calibration, extra-cost upgrades, out-of-warranty repairs, and onsite education and training, as well as design, system integration, project management, and other professional engineering services. Experienced Agilent engineers and technicians worldwide can help you maximize your productivity, optimize the return on investment of your Agilent instruments and systems, and obtain dependable measurement accuracy for the life of those products. www.agilent.com/find/open



# Agilent Open

Agilent Open simplifies the process of connecting and programming test systems to help engineers design, validate and manufacture electronic products. Agilent offers open connectivity for a broad range of system-ready instruments, open industry software, PC-standard I/O and global support, which are combined to more easily integrate test system development.

United States:	Korea:
(tel) 800 829 4444	(tel) (080) 769 0800
(fax) 800 829 4433	(fax) (080)769 0900
Canada:	Latin America:
(tel) 877 894 4414	(tel) (305) 269 7500
(fax) 800 746 4866	Taiwan:
China:	(tel) 0800 047 866
(tel) 800 810 0189	(fax) 0800 286 331
(fax) 800 820 2816	Other Asia Pacific
Europe:	Countries:
(tel) 31 20 547 2111	(tel) (65) 6375 8100
lanan	(fox) (65) 6755 0042

(fax) (65) 6755 0042 (tel) (81) 426 56 7832 Email: tm\_ap@agilent.com (fax) (81) 426 56 7840 Contacts revised: 05/27/05

For more information on Agilent Technologies' products, applications or services, please contact your local Agilent office. The complete list is available at:

#### www.agilent.com/find/contactus

Product specifications and descriptions in this document subject to change without notice.

© Agilent Technologies, Inc. 2005, 2000, 1998 Printed in USA, July 14, 2005 5968-2101E

