

# OneExpert<sup>™</sup> For xDSL, G.fast & FTTH

Fast, consistent, and complete!



OneExpert helps field technicians fix problems right the first time, every time. A multitouch, user-friendly interface and OneCheck™ automated tests ease complex tasks with clear pass/fail results. And, its future-proof modules ensure years of use supporting access and home networks.





#### **Key Benefits and Features**

- One button OneCheck<sup>™</sup> TDR auto identifies fault types and locations right away
- Prove the true customer experience with a standardized TrueSpeed™ test (RFC-6349)
- OneCheck<sup>TM</sup> automates field tests and simplifies Copper and DSL results to consistently close jobs correctly
- StrataSync™ cloud-enabled asset and test data management provides visibility for test results and completed tasks and keeps track of used instrument inventory
- Modular platform scales for new WiFi, fiber, and xDSL technology including VDSL Profile 35b and G.fast
- OneExpert<sup>TM</sup> app uses everyday mobile devices for remote control, data enhancements, and connectivity



# Open, Modular Design

OneExpert offers the advantages of integrated cloud-based applications, touch screen interfaces, smartphones, and tablets. OneExpert helps technicians perform more efficiently and fix problems faster while ensuring service providers can invest in a long-term, open platform.

OneExpert Feature	What It Does	Why It Is Needed
Modular hardware	Ensures tester can be updated in line with technology and market advancements	Future-proofs your investment
Remote software upgrades	Software can be enhanced and upgraded in the field	Keeps hardware updated with the latest best-practice test applications
Multitouch user interface	Includes pinch-to- zoom, scrolling, flick, and more	Enhances ease-of use by leveraging a user's mobile and tablet experience
Large screen	Complete graphs appear on a single screen	Improved ergonomics, particularly with TDR trace reading
Bluetooth®/WiFi- ready connectivity	Optional wireless connectivity	Easy communication with mobile devices, PCs and cloud
OneCheck Copper and OneCheck DSL	Automated Viavi suite of tests, many with pass/fail results	Leverages best practices to make complex tasks easy
StrataSync	Cloud-based solution manages Viavi instrument assets	Plug-and-play back- office integration

# **xDSL** Testing up to G.fast

A sync test is essential in characterizing DSL link quality (bandwidth rates, margins, errors, and likelihood for errors). This test also helps determine whether issues are coming from the equipment (CPE or DSLAM/DPU ports) or from the profile settings. It shows important results on a single DSL summary screen page.

#### OneExpert supports:

- ADSL/2+ on a single and dual pair
- VDSL single line up to profile 30a
- VDSL single line vectoring, bonded and bonded vectoring up to profile 17a
- VDSL profile 35b
- G.fast







DSL/G.fast summary

Bits-per-tone (BPT) vs SNR graph



and field data results

DSL Test	What It Does	Why It Is Needed	
Synchronization test	Synchronization in auto mode or with a dedicated profile	Verifies the DSL service has been activated on the line under test	
Profile	Displays the VDSL2 profile in use on the connection	Mismatch between DSLAM/DPU profile, CPE settings, and customer's expectations	
Margins and attenuation	Alllows verification that SNR margins and attenuations are within acceptable limits	Copper loops are exposed to external noise. Adequate noise margins maintain DSL connection quality. Higher attenuation results in lower SNR.	
DSL errors	CRC, FEC, LOS, LOF, and LOM	DSL errors will transfer to application layers such as IP video	
DSL RTX (G.INP)	DSL retransmission: status, retransmitted DTUs, corrected DTUs, uncorrected DTUs, INP REIN	DSL RTX support to match CPE and statistics to highlight DSL lines at risk, already using retransmission	

BPT graph	Displays the bit- loading per tone	Can help to identify disturbers and interferers present on the line
Hlog graph	Loop attenuation component of the channel transfer function (during the modem training phase)	Can detect bridged taps, degraded contacts, and bad joints
QLN graph	Noise floor of the DSL line	Shows frequency of potential disturbers/ interferers on the DSL line

# **Single Test-Lead Connection**

When connecting copper test leads, technicians will try to reduce the expense of multiple test cables as well the incidence of errors resulting from using the wrong lead. It is critical to get a proper connection with a good ground, or risk rendering meaningless test results. However, swapping between DSL testing and copper testing during troubleshooting adds time and risks losing test-lead connection quality.

OneExpert lets technicians focus on test leads once, regardless of the number of DSL and copper tests that follow, saving time and, more importantly, avoiding misleading or incorrect results.

Single Test-Lead Connection	What It Tests	Why It Is Needed
All tests are conducted from a single test-lead connection	DSL and copper thru a single test- lead connection	Reduces the risk of misleading results from bad test lead connections



# TrueSpeed (TCP RFC-6349 Speed Testing)

Broadband IP networks and their throughput speeds are nondeterministic and their behavior is unpredictable. One Expert TrueSpeed provides a standardized RFC-6349 speed test to measure the throughput at the TCP application layer just as a user would experience it. Other methods, such as FTP upload/download, cannot accurately test ultra-fast broadband rates provided by technologies like Super Vectoring and G.fast..



OneExpert TrueSpeed throughput test up to 1Gbps

TrueSpeed Test	What it Tests	Why is it Needed?
Actual rate (up/ down)	Actual achieved TCP throughput up to 1Gbps	Measure throughput as customers experience it at the application layer
ldeal rate (up/ down)	Baseline for achievable TCP throughput without physical layer overhead	Provides a baseline for an ideal-expected-TCP throughput based on the physical layer rate
TCP Efficiency	Ratio of Successful TCP transmitted without retransmission to the total TCP transmitted	A large throughput isn't very useful for the customer if a lot of IP packets need to be retransmitted
Round trip time (RTT)	Baseline round-trip delay measurement	Calculate the bandwidth delay product (BDP) to identify impact of RTT to network throughput
Maximum segment size (MSS)	Test-optimized segment size to achieve maximum throughput speed	Per RFC-4821 to ensure that the TCP payload remains unfragmented and unnecessary IP overhead is avoided

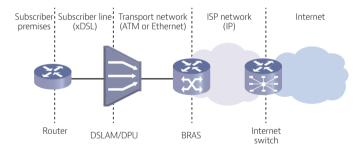


### IP Data — Web

Internet subscribers demand reliable connectivity and new applications require higher data throughput and network-delay time performance. DSL error protection using interleave delay and error recovery mechanisms, like those for IP video, counteract timesensitive data throughput using TCP/IP with acknowledgment and

retransmission. The OneExpert tester allows technicians to quickly test internet connectivity using the built-in web browser. It tests the data rates provided by VDSL vectoring with FTP/HTTP throughput as key reference tests for TCP/IP applications. Mature tests like IP ping delay are still necessary, especially for real—time applications, such as online gaming.

IP Data Test	What It Tests	Why It Is Needed
User authentication	IPoE, PPPoE, IPv4, and IPv6	Customer service turn-up
Web browser	Connection to any website	Differentiates between network problems and web-server downtimes and isolates customer PC or mobile devices as points of failure
IP ping and TraceRoute	Delay time through the network and routing	Network delay is crucial, especially with high- interaction applications such as gaming
FTP/HTTP throughput	Upload and download rates	DSL profile parameters, such as INP, delay, and network aggregation issues, determine user-experienced data speeds

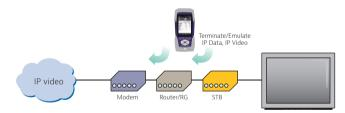


#### **IP Video**


OneExpert can test multiple standard and high-definition television (SDTV/HDTV) streams regardless of compression format (MPEG-2, MPEG-4p10/H.264, VC-1, and others) and automatically detects the stream type with the Broadcast Auto feature. The OneExpert IP Video application allows for termination of the IP video stream anywhere in the access network using the DSL or Ethernet interface.

Key performance indicators for real-time protocol (RTP) lets the One-Expert DSL precisely measure network QoS and QoE. QoS Expert easily compares critical quality-of-service metrics such as error indicator, continuity error, lost packets, jitter, and latency between two active streams.

IP Video Test	What It Tests	Why It Is Needed
IP video stream availability	Access to one or more SDTV or HDTV streams	Content might come from different sources; possible bandwidth limitations if more than one stream is active
Quality of service	Key IP video performance indicators such as jitter, loss, latency, error indicator; includes QoS Expert to compare performance between two streams	Easy-to-understand pass/ fail metrics if IP video is of good quality
Packet loss analysis	Minimum distance, maximum period, RTP loss and errors	Detailed analysis on on Quality of Experience impact
Rates analysis	Video, audio, and data substream rates	Bandwidth consumption in relation to total available rates
PID map	PID for video, audio, data	Availability of all stream components



IP Video QoS testing



#### **VoIP**

The OneExpert is the ideal test tool to quickly place VoIP calls and verify QoS via mean opinion score (MOS) values. A DSL or Ethernet TE interface tests VoIP anywhere in the access network, replacing either the DSL modem, VoIP phone, or both. The OneExpert also includes an Auto Answer mode in which the unit automatically responds to an incoming call. Viavi provides a wide range voice decoding controls such as G.711, G.722, G.723, G.726, and G.729.

VoIP Test	What It Tests	Why It Is Needed
Service setup/ provisioning	Registration with gateway as a SIP VoIP client	User setup and server availability. VoIP clients and servers can have complex setups — preclude setup errors
Connectivity beyond signaling gateway	Placing test calls on and off network	Call connection from VoIP-to-VoIP and VoIP-to- public switched telephone network (PSTN)
Call quality	MOS, near- and far-end QoS with packet loss, jitter, delay, and R-Factor	Test how VoIP calls are transferred through the network and received at the customer premises





VoIP Test Selection

VoIP Call Summary



One Expert DSL tests VoIP throughout the IP network registration with gateway, test calls on and off the network, and measures near- and far-end IP QoS and MoS.

# **OneCheck Copper**

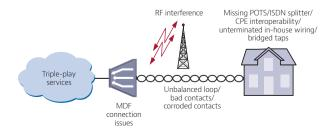
It is critical to test the copper prior to turning up DSL. What may have worked for POTS or lower-speed DSL may not work for VDSL or as the plant degrades. OneExpert's OneCheck Copper function simplifies copper testing for field technicians with repeatable pass/fail results.

Copper Tests	What It Tests	Why It Is Needed
Voltage	Foreign voltages	Safety and identifies cross- battery impairments
Resistance	Insulation between tip-A and ring-B and between tip-A, ring-B, and ground-E	Leakage resistance affects DSL sync and performance
Opens (capacitance)	Loop length and capacitive balance	Cable damage, one side open, loop length must be acceptable for DSL
Balance	Longitudinal balance, resistive balance, capacitive balance	Robustness against noise, otherwise reduced BPT
Load coil	Presence of load coils	Load coils act as low- pass filters and must be removed for DSL to work properly
Ground check	Ground connection check for balance	Poor or lack of ground leads to incorrect results, hides possible impairments



OneCheck Copper

Inexperienced technicians often will call in a copper expert as soon as they are unable to find a fix, even without being sure the copper is faulty, extending repair times and increasing OpEx. OneCheck Copper lets any tier-1 technician assess copper-pair health automatically by testing the copper circuit as a single-ended line test (SELT) to rule out foreign voltages, opens, shorts, or load coils are on the line. It also tests whether the line is balanced enough for noise rejection so that it does not interfere with the DSL signal.



Copper-loop issues such as foreign voltage, opens shorts, and load coils can impact DSL and triple-play performance

# OneCheck™ TDR

OneCheck TDR allows for both simplicity and accuracy to avoid false TDR readings—not one or the other, as with most TDRs. The automated TDR fault identification mode using patented time varying gain (TVG) and adaptive pulse width technologies precisely locates faults in access copper loops and inside home networks. OneCheck $^{\text{TM}}$  TDR is a fast test that provides real-time updates.

TDR Test	What It Tests	Why It Is Needed
Loop length	Location of the cable end	VDSL requires shorter loop lengths than ADSL2+; loop lengths must be acceptable for the technology used.
Bridged taps	Length of bridged taps	Bridged taps cause unwanted reflections at the splice point and tap ends. The reflected signal, or circuit noise, degrades DSL performance. Also, bridged taps can act as an antenna picking up external noise along the tap. Bridged taps should be removed when possible to improve DSL performance.
Opens, shorts	Opens and shorts	Cable damage.
Corroded contacts	Presence of corroded contracts	Corroded contacts act as resistive (imbalance) or capacitive (opens) faults that especially impact the pair's continuity and overall balance making it more susceptible to noise, thus degrading DSL performance.
Bad splices	Presence of bad splices	Bad splices cause unwanted reflections similar to resistive faults that impact the pair's overall balance making it more susceptible to noise, thus degrading DSL performance.
Load coil	Location of load coils	Load coils act as low-pass filters and must be removed for DSL to work.

# 

OneCheck TDR mode

# **Locate Copper Impairments**

Pristine copper plant enables error free service and high data rates. Qualify the severity of copper impairments and locate copper faults.

Copper Test	What It Tests	Why It Is Needed
Spectral	Identifies precise amplitude and frequency of disturbers; includes technology selection for ADSL2+/ VDSL2 and power harmonics; max hold or actual values	Noise disturbers can impact DSL performance
WB noise	Quickly identifies if noise across bandwith predefined or custom definable filter settings is an issue	Crosstalk and noise can impact DSL performance
WB impulse noise	Impulse noise across filter band based on technology selection; counts impulse noise disturbers; shows impulse noise disturber signature in frequency and time domain	Impulse noise disturbers might not be recoverable and can cause intermittent DSL failures
WB receive tones	Receive power levels	DSL performance is depending on loop length
Resistive fault locator (RFL)	Resistive path from either wire in a pair to battery or ground or across the pair; distance to fault; includes UFED support	Resistive faults impact DSL performance by upsetting pair balance or subjecting the pair directly to increased noise; lowers SNR; fewer bits per tone
K-test	Pairs with a fault on both wires (double- sided resistive fault); distance to faults; includes UFED support	Resistive faults impact DSL performance by upsetting pair balance or subjecting the pair directly to increased noise; lowers SNR; fewer bits per tone



Spectral Power Harmonics

Wideband Noise

Wideband Impulse Noise

#### **POTS Dialer**

OneExpert reduces the number of test tools a technician needs to carry by providing an integrated butt set. Technicians can use the POTS dialer to verify a line's continuity to the exchange and that it works without conflicting with the customer's broadband equipment due to an eventual missing or defective POTS splitter.

Copper Test	What It Tests	Why It Is Needed
POTS	pulse POTS	Connectivity to exchange and determining if POTS is available, dial test line facilities in an exchange



POTS Dialer

# **OneExpert UltraFED**

The UltraFED connects the far end of the pair under test while the OneExpert controls it remotely. One technician with one piece of equipment can now perform two-ended pair testing. This makes testing easier and faster as it eliminates driving to the other end of the cable in order to change line conditions.

UltraFED Function	What it Does	Why It is Needed
TDR Helper	Alternately opens and shorts the line across Tip (A) and Ring (B)	TDR Helper lets technicians quickly identify the end of the cable or the location of the UltraFED by observing up (open)/dip down (shorted) status
RFL Strap	Remotely sets the short/strap line condition	RFL test requires a far-end short between Tip (A) and Ring (B); K-Test is a two-step procedure started with an open, followed by a short at the far end between Tip (A) and Ring (B)
Open All	Disconnects Tip (A), Ring (B), and Ground (Earth) from the cable pairs	Isolate the pair under test **
Tip (A) / Ring (B) Short	Strap mode: Connects Tip (A) to Ring (B)	Used with Loop Resistance or RFL measurements **
Tip (A) / Ring (B) / Ground (Earth) Short	Connects Tip (A), Ring (B) and Ground (Earth) to Ground (Earth). Also called strap mode	Used while measuring Resistive Balance **

UltraFED Function	What it Does	Why It is Needed
Quit Termination	Terminates the pair at the far end	Copper testing for Noise, Impulse Noise, Spectral should be run with a proper termination at the far end as it makes the pair look like it is with real equipment on each end **
Single Tone	Connects a tone generator across Tip (A) to Ring (B)	Loss measurement **
Trace Tone	Connects a tone generator across Tip (A) to Ring (B) and sends 577 and 1004 Hz tones with cadence High-Low or Low- Low-High	Identifying pair under test **
Off/THRU	Connects Tip (A) and Ring (B) to the CO Tip (A) and Ring (B)	Maintain "in-service" customer connection and "out-of-service" as necessary during test**



OneExpert UltraFED saves time and simplifies copper testing

# **Wiring Tools**

Where available, Ethernet cabling is typically preferred for home networks because it delivers optimal data rates and quality of service. OneExpert wiring tools allow for Ethernet CAT5/6/7 or phone- wiring CAT3 testing. Technicians can quickly set up a home network using the Wire Mapping Smart Remote and resistive IDs as remote probes. Further, OneExpert supports Hub Flash, port discovery and a ping tool against multiple targets including gateway, DNS and target host/IP addresses.

Wiring Tool	What It Tests	Why It Is Needed
Wire mapping	Uses the Wire Mapping Smart Remote to test for physical-layer issues	Locate improper wire connections
Loop length	Loop length per pair	Verify cable run lengths
Opens, shorts	Location of opens, shorts	Cable damage, splices, or port connections
Cable identification	Cable run identification with resistive IDs	Multiple cable runs in the wired home network
Hub flash	Determine to which port the cable is connected	Ports at residential gateways (RG) might have different functional assignments


Wiring Tool	What It Tests	Why It Is Needed
Port discovery	Identifies an Ethernet connection and reports speed of link, signal to noise ration, skew	Ethernet port configuration or cable wiring might limit the port capabilities within a range of 10, 100, 1000 Mbps, half- or full duplex.
Ping tool	Connectivity to various network resources such as the gateway, DSN, and selected IP addresses	Network connectivity segmentation – home network versus Internet



Wire Mapping Smart Remote








Wire mapping

# WiFi (Internal)

The use of wireless devices and networks is becoming a common part of every household. With the OneExpert WiFi Scan, technicians are equipped with wireless 802.11b/g/n (2.4 GHz) testing capability to show the signal strength, secure set identification (SSID), configured channel, security, MAC address, and 802.11 protocol at the test location of each wireless 802.11b/g/n network in the area. It also indicates whether a network is secure or vulnerable to security threats.

WiFi Test	What It Tests	Why It Is Needed
WiFi scan	WiFi access point (AP) station scan	Discover potential interfering networks (which could cause slow data transfer speeds), and locate weak spots in the WiFi signal to suggest a better location of the router

WiFi Test	What It Tests	Why It Is Needed
WiFi AP	Connect OneExpert via Ethrnet cable to a router or residential gateway to configure as a WiFi AP (Ethernet bridge to WiFi)	Verify Internet connectivity, configure CPE, and run tests from mobile devices





WiFi Network Scan

OneExpert providing WiFi access point

#### WiFi Advisor

With support for the WiFi Advisor accessory on the OneExpert, technicians can evaluate wireless network performance seamlessly for both 2.4 and 5 GHz networks. With support for 802.11 standards a/b/g/n and ac, the ONX and WiFi Advisor combination make WiFi problem solving easier.

Using a single WFED-300AC device, users can quickly visualize, optimize, and troubleshoot WiFi networks with BSSID, Channel, and Spectral views. BSSID view provides quick visibility into active wireless networks and identifies the least-crowded channel to use for an access point. Channel view finds the best channels for an access point byshowing utilization, noise, co-channel interferers, adjacent channel interferers, and an overall channel score for each channel. Spectral view shows damaging RF interference with a real-time spectral analyzer configurable by 802.11 band, channel, and channel width.

WiFi Test	What It Tests	Why It Is Needed
BSSID details	View information for a specific AP	Determine whether an AP is running in legacy mode or with outdated security settings
BSSID view	View all APs by channel	See the WiFi environment across 2.4 GHz and 5 GHz bands to visually determine crowded channels
Channel view	Displays channel utilization, noise, channel score, and best channels	Quickly determine the best channel for WiFi deployment and troubleshooting
Spectral analyzer	Real time 802.11 and non-802.11 spectrum	Locate interference sources such as Bluetooth devices and microwave ovens

WiFi Test	What It Tests	Why It Is Needed
Site Assessment Assistant	Works with WiFi Advisor to determine throughput of a WiFi system	TrueMargin™ is the measure of throughput in the actual environment



One Expert controls the Wifi Advisor for Single Ended Operation with Best Channel



One Expert supports the Wifi Advisor Dual-ended mode of operation providing TrueMargin and allows optimization of the Access Point placement



RSSI view per channel

The test application identifies the best channel for WiFi service

#### **Fiber**

Broadband DSL networks and broadband triple-play services often rely on fiber networks. Examples are fiber-to-the-cabinet (FTTC) or fiber- to-the-distribution-point (FTTdp) that bring the DSLAM closer to the customer for greater VDSL bandwidth. The DSLAM is served with fiber back to the exchange to carry broadband signals. Another example is business customers connected to their service providers via ADSL2+/VDSL and via fiber. This drives the need for field technicians who work in these environments to have both DSL and fiber test capabilities.

For point-to-point fiber installations such as FTTC or business connections, field technicians can use the OneExpert together with the Viavi Solutions MP-60 or MP-80 USB optical power meter (OPM) to ensure that fiber cable attenuation meets system requirement performance and is ready to survive network aging and environmental impacts.



MP-60 optical power meter

P5000i optical fiber scope

In combination with a Viavi SmartPocket optical laser source (OLS), the OneExpert equipped with an MP-60 or MP-80 OPM can automatically perform optical link loss measurement at different wavelengths—resulting in a faster and more comprehensive fiber test.

Using the P5000i optical fiber scope, technicians can test the #1 cause for troubleshooting in optical networks—contaminated fiber connectors. The P5000i provides pass/fail analysis based on userselectable acceptance profiles.

Fiber Test	What It Tests	Why It Is Needed
Optical fiber scope	Pass/fail against predefined profile; includes dual magnification	Contaminated fiber connectors are the #1 cause for troubleshooting in optical networks
Optical power level	Optical power level with pass/fail and reference values	Optical loss must be within budget at ONU site



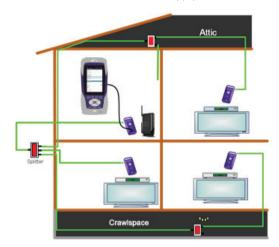
Fiber Power Meter Coax

Fiber Scope Analysis

Problematic coax cable accounts for most repeat calls as well as video, voice, data, and multiroom DVR installation problems. Most home coax has never even been tested at the frequency ranges that support these services so problems become more apparent after service installation.

The powerful OneExpert in conjunction with the optional Viavi SmartID coax probes can verify in-home coax (quality and topology) and service distribution to quickly display and certify subscriber

coax topology. It immediately identifies and locates physical-layer impairments that affect both triple-play and multiroom DVR services saving valuable troubleshooting time and eliminating the need for repeatedly segmenting the network, making changes, and then retesting. Technicians use the information the device provides to determine whether they can quickly fix the drop, replace it with a new one, or use an alternative means to supply service to the location.



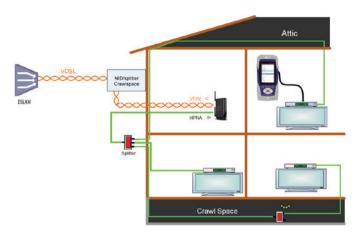
Coax home network under test with SmartIDs

After completing physical-layer testing with SmartIDs, technicians can use the HPNA test to verify the coax network with CPE.

Smart ID Coax Test Sequence	What It Tests	Why It Is Needed
Bidirectional FDR	Events that cause excessive loss or reflectance	Locates bad splitters and connectors in the network
HPNA frequency sweep	All legs and in both directions	Ensures services like whole-home DVR will work
Noise ingress measurements	Each endpoint in the home	Identifies HPNA interferers

#### **HPNA**

The HPNA technology standard developed by the Home Phoneline Network Alliance (HomePNA™) builds on Ethernet to connect and integrate all the home network components over an unpredictable wiring topology. The HPNA communication is used to pass information around a home to other HPNA-connected devices.



In the HPNA test, OneExpert connects to the HPNA network via CPE and communicates with the HPNA network host to initiate the test. Each communication path between all HPNA network nodes will be tested, letting users segment problem node paths, node-to-node communication issues, and verify that the whole network is functioning correctly. OneExpert can verify that HPNA networks are operating within expected service quality metrics and users can set up pass/fail limits to help simplify testing.

# **Mobile App**

Testing with the OneExpert mobile iOS app is quicker and more efficient because technicians can leave the test set plugged in at one location and run tests remotely using the mobile app. Manage job files and export completed jobs to a server.

Providers need back-office integration to expand the benefits of collecting daily field test results. The mobile app leverages smartphones or tablets to link internal databases to instrument test results.

Mobile Device Integration	What It Does	Why It Is Needed
Job manager	Helps manage and enrich test results	Back-office integration
Remote access	Lets users remotely control the unit from a mobile device	Inconvenient test set access or several locations to fix between the test point and the fault
Extra information	Delivers tutorials, manuals, photos of all part numbers	Helps technicians in the field




# StrataSync

Field operation groups face a challenge keeping track of their test equipment inventory: types of instruments, firmware versions, options, and automated test configurations that match standardized methods and procedures. The challenge increases every time a change must be deployed. Without a means to collect and analyze test data, valuable information about network health is missed.

StrataSync is a hosted, cloud-based solution that manages assets, configurations, and test data for Viavi instruments to ensure they are all equipped with the latest software and installed options. It manages inventory, test results, and performance data from anywhere with browser-based ease improving both technician and instrument efficiency. StrataSync manages and tracks test instruments and collects data from the entire network that can be leveraged for results analysis, and informs and trains the workforce.

StrataSync	What It Does	Why It Is Needed
Asset management	Manages and tracks test instruments by displaying assets, modules, versions, and locations. Maintains accurate instrument configuration and setup. Provides visibility into instrument utilization.	Save time by eliminating time wasted on instrument setup. Reduce repeats with correctly configured instruments. Improve results and reduce operating costs.
Data-result management	Collects and analyzes results with centralized collection and storage, secure visibility from anywhere, and consolidated test data/metrics.	Access more data with centrally collected results for better use. Speed problem resolution by sharing data for faster troubleshooting. Drive compliance by tracking and comparing technician performance.
Updates the workforce	Informs and trains the workforce through alerts, release notes and manuals, and a comprehensive product-knowledge library.	Inform the workforce using a single source for instrument status, new capabilities, and educational content. Improve performance with quick access to training and troubleshooting information. Stay current with alerts for expiring warranties and overdue calibrations.



# **Specifications**

#### **DSL Modems**

\*Specifications apply to all modems listed unless a modem part is listed after the specification. When listed in the specification, it only applies to parts listed after the specification.

#### Test Interface

Replaceable test module; test access over copper test leads (tip A, ring B leads for single channel; T/A, R/B, T1/A1, R1/B1 for bonding) or 8-pin modular (RJ45 type) with pin assignments 4 and 5 for DSL single pair and 3, 4, 5, 6 for DSL bonding

#### **Modem Chipset and Version**

Catalog #	Chipset	Configuration
ONX-BDCM-GFAST	Broadcom 63138	OneExpert Broadcom 63138 (ADSL/VDSL Bonded, G.fast) Test Module
ONX-BDCM-DSL- BONDED	Broadcom 63138	OneExpert Broadcom 63168 (ADSL/VDSL Bonded)
ONX-BDCM-DSL-ANXAB	Broadcom 63168	OneExpert Broadcom 63168 (VDSL, ADSL2+ ANX A/B) test

#### G.fast (Fast access to subscriber terminals) Standard Compliance

ITU-T G.9700 for module ONX-BDCM-GFAST

ITU-T G.9701 for module ONX-BDCM-GFAST

#### **VDSL Standard Compliance**

Standard compliance as supported by the Broadcom 63168 and 63138 chipsets

ITU-T G.993.2 — VDSL2

ITU-T-G.998.1 — ATM bonding for module ONX-BDCM-DSL-BONDED and for ONX-BDCM-GFAST

ITU-T-G.998.2 — PTM bonding for module ONX-BDCM-DSL-BONDED and for ONX-BDCM-GFAST

ITU-T-G.993.5 — Self-FEXT cancellation (vectoring)

ITU-T-G.998.4 — Improved impulse noise protection for DSL transceivers

Single-pair profiles: 8a/8b/8c/8d, 12a/12b, 17a, 30a for module ONX-BDCM-GFAST, ONX-BDCM-DSL-BONDED and ONX-BDCM-DSL-

Vectoring profiles single-pair: 8a/8b/8c/8d, 12a/12b, 17a for module ONX-BDCM-DSL-BONDED and ONX-BDCM-DSL-ANXAB

Dual-pair profiles: 8a/8b/8c/8d, 12a/12b, 17a for module ONX-BDCM-DSL-BONDED and ONX-BDCM-GFAST

Vectoring profiles single-pair: 8a/8b/8c/8d, 12a/12b, 17a, 35b for module ONX-BDCM-GFAST

Vectoring profiles dual-pair: 8a/8b/8c/8d, 12a/12b, 17a for module ONX-BDCM-DSL-BONDED and ONX-BDCM-GFAST

Band plan 997 and 998, U0 band

ITU G.993.2 Annex Y vector-friendly mode

#### **ADSL Standard Compliance**

Standard compliance as supported by the Broadcom 63168 and 63138 chipsets

ITU-T G.992.1 Annex A, (ADSL)

ITU-T G.992.1 Annex A, B (ADSL) for module ONX-BDCM-DSL-ANXAB

ITU-T G.992.3 Annex A, L (ADSL2)

ITU-T G.992.3 Annex A, B, J, L, M (ADSL2) for module ONX-BDCM-DSL-ANXAB

ITU-T G.992.5 Annex A, M (ADSL2+)

ITU-T G.992.5 Annex A, B, J, M (ADSL2+) for module ONX-BDCM-DSL-

ITU-T-G.998.1 ATM bonding for module ONX-BDCM-DSL-BONDED and ONX-BDCM-GFAST

ITU-T-G.998.2 PTM bonding for module ONX-BDCM-DSL-BONDED and ONX-BDCM-GFAST

ANSI T1.413-1998, Issue 2

ITU-T G.992.5 INP Amendment 3

#### **General Settings and Features**

Auto sync

DSL technology modes G.fast, ADSL, VDSL, auto

PTM mode for ADSL2, ADSL2+, VDSL and G.fast

ATM mode for ADSL, ADSL2, ADSL2+, VDSL2

Auto, ATM, PTM modes configurable

Vectoring for VDSL2

Bonded vectoring support for VDSL2 for module ONX-BDCM-DSL-BONDED and ONX-BDCM-GFAST

Vectoring, vector-friendly, vectoring off modes configurable

DSL RTX (G.INP) configurable for upstream/downstream

PhyR configurable for upstream/downstream

Seamless rate adaption (SRA) on/off

Bitswapping on/off

Configurable V.43 carrier set

24 k interleaving depth on/off

#### **Modem Status and General Information**

**VDSL** Aggregate Attenuation

Modem state — synchronization status

Training time

Synchronization time

ADSL mode, VDSL profile

Transport ATM/PTM/auto

Single-pair or bonding status

Vectoring status information

Estimated loop length

Download rate

#### **Modem Summary Results**

Aggregated Data Rate for ONX-BDCM-GFAST

Actual rate per pair

Maximum attainable bit rate per pair

Group actual rate for DSL bonding for module ONX-BDCM-DSL-BONDED and ONX-BDCM-GFAST

Group maximum attainable bit rate for DSL bonding for module ONX-BDCM-DSL-BONDED and ONX-BDCM-GFAST

Line capacity per pair

SNR margin

CRC errors and FEC errors

RTX-UC

LATN (line attenuation)

SATN (signal attenuation)

#### **Graphical Results**

Signal-to-noise ratio per tone (SNR)

Bits per tone (BPT)

Quiet-line noise per tone (QLN)

Hlog

Two traces comparable

#### **DSL Errors**

Forward error correction (FEC)

Forward error correction errors per minute (FEC/min)

Cyclic redundancy check errors per minute (CRC)

Cyclic redundancy check (CRC/min)

Errored seconds (ES)

Severely errored seconds (SES)

Unavailable seconds (UAS)

Loss-of-frame alarm seconds (LOF)

Loss-of-signal alarm seconds (LOS)

Loss-of-margin alarm seconds (LOM)

#### DSL RTX (G.INP)

Retransmitted DTUs (RTX-TX)

Corrected DTUs (RTX-C)

Uncorrected DTUs (RTX-UC)

#### **DSL Signal**

Sync count

Time in synchronization state (uptime)

ELE (klo)

Estimated Loop Length

Vectoring status

Interleaving status (path)

Interleave delay

Actual INP

Signal attenuation (SATN)

Line attenuation (LATN)

TX power

#### Per Band VDSL2 Statistics

Loop attenuation (LATN)

Signal attenuation (SATN)

SNR margin

Tx power

#### **DSL Identity**

Hardware type (chipset)

Hardware revision (chipset revision)

Vendor code

Vendor revision

Vendor software revision

Vendor PHY revision

#### 10/100/1000 Ethernet TE

#### **Test Interface**

10/100/1000 Ethernet, RJ45

2 ports

#### **Test Results**

Link status, speed, duplex

# Network

#### **Test Interface**

ADSL2+/VDSL2/G.fast modem

Ethernet 10/100/1000 (ports 1 and 2; non-blocking switching between ports)

#### **Network Types**

DSL/G.fast terminate

DSL/G.fast Trough-router

DSL/G.fast through-bridge

Ethernet terminate

#### Data Mode

IPoE, PPPoE, multi-VLAN, data off

#### IP Mode

IPv4, IPv6, IPv4/IPv6 dual stack

IPoA, PPPoA for xDSL and G.fast

**MAC Setting** 

Factory default, user-defined

PPP/IP Connectivity

BRAS: PAP/CHAP, IPCP

RFCs 2516, 1483, 2684

**VLAN Setting** 

Tag on/off

VLAN interface count 1 to 6

ID selection 0-4095

Priority selection 0-7

LAN Server for DSL Through-Router

NAT disable/enable

IPv4 Server address

Netmask

DHCP Server disable/enable

Forward Multicast disable/enable

**IP Setup and Status** 

WAN/LAN status

Gateway/DNS

Static or DHCP

DHCP user class

DHCP vendor class

IP release/renew

DNS support WAN and LAN

IPV6 mode manual, stateless, DHCPv6 stateful

DHCPv6 option IA\_PD, IA\_NA

IPv6 global address

Local address mode: manual, automatic

Local IPv6 address

Subnet prefix length

IPv6 gateway

DNS server

**Network Results** 

Network status, IP address, net mask, gateway, DNS, MAC address

Packet statistics rate, bytes, frames, errors, drops, collisions

Skew and polarity per pair

**IP Data** 

**Test Interface** 

ADSL2+/VDSL2, RJ45 and copper test leads

Ethernet 10/100/1000, RJ45

**IP Ping** 

IP ping mode: IPv4, IPv6

Echoes sent/received, ping delay (cur/average/max/min)

Lost count/percentage, packet size

Supports IP address or DNS name destination

TraceRoute

Destination, Hop count, delay per hop

IPv4/IPv6 Address, DNS Name

Transmit Type UDP or ICMP

DNS Lookup disabled/enabled

File Transfer Throughput Test — Speedtest

Transfer rate, bytes transferred, transfer status

Transfer protocols FTP, HTTP, HTTPS

Transfer direction download, upload

HTTP authentication type none, basic, digist

Concurrent download disabled, 1, 2, 3

Auto repeat disabled, enabled

Web Browser

Web connectivity through browser

TrueSpeed Option

**Test Interface** 

10/100/1000 Ethernet, RJ45

ADSL2+/VDSL2, RJ and copper test leads

Settings

Primary server

Fallback server

Profile with committed information rate (CIR) for upload and download

**Measured and Calculated Results** 

Actual rate download/upload

Ideal rate download/upload

TCP efficiency

Round trip time (RTT)

Maximum segment size (MSS)

Standards

Viavi TrueSpeed VNF

RFC-6349

**IP Video Option** 

**Test Interface** 

xDSL, RJ45 and copper test leads

Ethernet 10/100/1000, RJ45

Modes

Terminate

**Set-Top Box Emulation** 

IGMPv2 and v3 emulation client

RTSP emulation client

**Service Selection** 

Broadcast auto

Broadcast MPEG2-TS/UDP

Broadcast MPEG2-TS/RTP/UDP

Broadcast RTP/UDP

Broadcast rolling stream

Broadcast TTS/UDP

Broadcast TTS/RTP/UDP

RTSP MPEG2-TS/(RTP)/UDP

RTSP MPEG2-TS/(RTP)/TCP

RTSP RTP/UDP

RTSP RTP/TCP

Video Settings

video settiligs

IPv4 IGMP version 2, 3

RTSP port

RTSP interoperability normal, Oracle, Siemens

IPv6 MLD version 2.3

**Video Source Address Selection** 

IP address and port number

IP address, port number, and VoD URL extension

RTSP port select

RTSP vendor select

Video Analysis Per Video Stream

Simultaneous stream support	VoIP Software Option						
6 terminate	Test Interface						
Number of active streams	xDSL, RJ45 and copper test leads						
Combined rate, current/max							
QoS	Ethernet 10/100/1000, RJ45						
Error indicator current/score	Supported Signaling Protocols						
IGMP latency current/score	SIP RFS 3621						
RTSP latency current/max/score	Supported Codec Configurations						
PCR jitter current/max/score/history	ITU-T G.711 u-law/A-law (PCM/64 kbps)						
RTP packet jitter current/max/score/history	ITU-T G.722 64K						
RTP lost current/max/score/history	ITU-T G.723.1 (ACELP/5.3, 6.3 kbps)						
Continuity error lost current/max/score/history	— ITU-1 G.725.1 (ACELP/5.3, 6.3 KUPS) — ITU-T G.726 (ADPCM/32 kbps)						
Overall current/max/score/history							
Packet Loss Statistics	ITU-T G.729a (GS-ACELP/8 kbps)						
RTP loss distance errors current/max/total	VoIP Settings						
RTP loss period errors current/max/total	Auto-answer						
Minimum RTP loss distance	Local alias						
Maximum RTP loss period	Outbound alias						
RTP packets lost count	Proxy gateway						
RTP OOS count	Call control port						
RTP errors count	- 100Rel support						
Continuity errors count							
Ethernet RX errors, RX drops count	SIP interoperability						
Video Stream Data Results	Audio codec						
Total current/min/max/average	Frame interval						
IP current/min/max/average	Jitter buffer size						
Video current/min/max/average	Mute line						
Audio current/min/max/average	User-selectable transmit source (live voice conversation, tone						
Data current/min/max/average	transmit, IP voice announcement)						
Unknown current/min/max/average	User-selectable silence suppressio	n, jitter buffer					
Transport Stream Statistics	RTP Port, IP ToS						
Error indicator count	- QoS						
Continuity errors count	Call Actions						
Sync errors count	Clear, mute						
PAT errors count	<del>'</del>						
PMT errors count	DTMF in-band						
PID timeouts count	Summary Results						
Service name	Network and call status						
Program name	_ State log						
QoS Expert	_ QoS pass/fail						
Compare two streams for error indicator, lost packets, jitter, latency	— MOS, audio codec, local loss, local jitter, local delay						
PID Analysis (each stream)	— QoS Results						
PID number	Local overall OoS	Actual/history					
PID type (video, audio, data, unknown)							
PID description	· ·	Actual/history					
Layer Correlation	Delay	Min/actual/max					
Combined result view for Ethernet RX errors, RX dropped, video	Local jitter	Min/actual/max					
continuity error, video RTP lost, video loss distance total, video loss period total	Remote jitter Min/actual/ma						
Standards	<ul> <li>Local packet loss</li> <li>Count/actual%/ma</li> </ul>						
	Remote packet loss Count/actual%/max%						
RFC 2236, IGMP	MOS Software Option Results (	(requires VoIP software option)					
RFC 2326, RTSP ISO (IEC 13818), video transport stream and analysis	Conversational MOS						
ETSI TR 10-290 V2.1, video measurements	Listener MOS						
TEC 1492 DEC 2694 ATM AALS	LISTELIEL INIO3						

TFC 1483, RFC-2684, ATM AAL5

R-Factor	Conversational, listener, G.107, burst, gap, maximum possible, maximum codec	Remote Ethernet port flash for 10/100/1000 Mbps Ethernet ports					
Degradation		Port Discovery Results					
Degradation	Packet loss%, codec%, delay%, recency%, discard%	Port capability, duplex, established link, skew and polarity per pair					
Network		Ping Tool Results					
Local throughput	Rate, bytes, packets, packets OOS	Ping reply and delay to Gateway, DNS, Host/IP					
Remote throughput	Bytes, packets	WiFi (internal)					
		Test Interface					
Delay	Network, packetization, encoding, buffering, total	802.11 b/g/n (2.4 GHz)					
Call Info		Tests					
Call duration		WiFi scan					
Far end IP		WiFi access point					
Far end name		WiFi Scan Results					
Far end alias		SSID (secure set identification)					
		Channel					
RTCP used		Security setting  Power level					
Codec RX		MAC address					
Codec packetization in	terval RX	WiFi Scan Modes					
Silence suppression		AP List (Access Point)					
Codec TX		- Channel graph					
Codec packetization interval TX  Jitter buffer replayed  Jitter buffer dropped  Wiring Tools		Time graph WiFi Access Point					
		WiFi Advisor (sold separately)					
		Test Interface		Test Device			
RJ45 and RJ11 (Wire Ma	apping)	WFED-300AC					
Tests		Test Interface					
Wire mapping with Wi	re Mapping Smart Remote	802.11 a/b/g/n/ac 3x3					
Locate cable runs with	resistive IDs	Band support for 2.4 GHz and 5GHz					
Hub flash		BSSID View					
Port discovery		Real-time RSSI					
Ping tool		Noise					
Wire Mapping Result	s	SSID					
Pin assignment mappir	ng	BSSID/MAC Channel utilization					
Loop length per pair		Channel width					
Opens		Security					
Shorts		Standard					
Resistive ID Results		SNR					
Label ID number		Channel View					
Pin pairs		RSSI					
Resistance value		Channel utilization					
Auto-detect interface I	RJ11 or RJ45	Noise					
Hub Flash Results		Channel score by channel					
		Best channels recommendation					
		Spectral View					

Real-time spectral measurements

Site Assessment Assistant

Max hold

Truck Margin IM page a surremant						
TrueMargin™ measurement						
Coaxial Cable Testing						
Test Interface						
Coax using SmartID or SmartID Plus						
Test Probes (near end)						
SmartID, SmartID Plus						
Settings						
Supports any cable coax type with copropagation (VOP) and cable compen						
Tests						
Locate cable runs with active RFIDs (r	equires SmartID Plus)					
Single-ended coax map (SECM)						
Tests Using SmartIDs as Remote Pr	robes					
Locate cable runs with SmartIDs						
Dual-ended coax map (DECM)						
VDSL home-run check tests home coa						
Whole-home check tests the entire co to HPNA test	pax network physical layer prior					
Test Results						
Noise ingress and frequency sweep tes	st summary with pass/fail results					
Mapped overview of coax network						
Detailed view of cable lengths, faults,						
Graphically depicts frequency sweep	data					
HPNA Network Test						
Test Interface						
Ethernet RJ45 interface to CPE						
Tests						
Quick and chronic test						
Settings						
Configurable minimum PHY rate	12 – 256					
Configurable SNR	0 - 40					
Configurable max packet loss	0 – 99 (quick)					
	0 – 9,999 (chronic)					
Payload length size	6 – 1482					
Number of packets to send	0 – 5,000 (quick)					
	0 – 5000,000 (chronic)					
General Connection Status						
Station list including indication of the	host					
Device ID number						
Device MAC address						
Device HPNA CopperGate® chipset firm	nware and version identification					
HPNA Network Results						
Segment specific rate, constellation, a						
Segment specific packet error rate (PE	ER)					
Segment specific SNR						
Segment specific receive power						
Segment MAC addresses						

Fiber Test							
Optical Fiber Power Met	ter						
USB optical power meter		MP-60, MP-80					
Min/max/average optical and wavelength	power level	dBm, mW					
Connector input		Universal 2.5 and 1.25 mm connectors					
Power source		USB port					
Selectable pass/fail thresh	old						
Signal QoS							
Reference value							
Optical Fiber Scope							
USB optical fiber scope		P5000i					
Results for zone defects	_	Pass/fail					
Results for zone scratches		Pass/fail					
Low mag field-of-view (Fi	OV)	Horizontal 740 μm, vertical 550 μm					
High mag field-of-view (F	FOV)	Horizontal 370 μm, vertical 275 μm					
Particle size detection		<1 µm					
Power source		USB port					
Setting for profile, tip, foc	us meter, but	ton action					
Actions for live mode, test	mode, high	magnification					
Probe model, serial, firmw	are						
Copper Test - DVOM							
Test Interface							
Tip/A - ring/B - ground/e	arth						
Range	Resolution	Accuracy					
AC Volts		,					
0 – 300 V peak	1 V	2% ±1 V					
DC Volts							
0 – 300 V	1 V	2% ±1 V					
Resistance	1 V	270 ±1 V					
	1Ω	20/ +2.5.0					
$\frac{0 - 999 \Omega}{1 - 9.99 k\Omega}$	10 Ω	2% ±2.5 Ω 2%					
10 – 99.9 kΩ	100 Ω	2%					
100 – 999 kΩ	1 kΩ	2%					
$1.0 - 9.9 \text{ M}\Omega$	10 kΩ	6.5%					
$\frac{1.0 - 3.5 \text{ M}\Omega}{10.0 - 100 \text{ M}\Omega}$	100 kΩ	2%					
Leakage	100 132	270					
0 – 49.99 Ω	1Ω	2% ±2.5 Ω					
50 – 999 Ω	1Ω	5% ±2.5 Ω					
1.0 – 9.99 kΩ	10 Ω	2%					
10.0 – 99.9 kΩ	100 Ω	2%					
100 – 999 kΩ	1 kΩ	2%					
1.0 – 9.9 MΩ	10 kΩ	5%					
10 – 99.9 MΩ	100 kΩ	10%					
100 – 999MΩ	1 ΜΩ	15%					
Distance to Short (conversion from resistance	e measureme	ent depending on cable setup)					
0 – 30 k ft (0 – 10 km)							

Capacitance/Opens (conversion from capacitance measurement depending on cable setup)

1% ±15 pF

0 – 47.1 nF

471 of 157E	2%		- <u> </u>		TD TCV 000	.020)							
47.1 nf - 1.57 uF 0 - 3 k ft (0 - 999 m)	1 ft (1 m)			Bellcore Telcordia	a IR-ISY-000	030)							
3 – 10 k ft (1 – 3.3 km)	10 ft (1 m)		Call log (last 10 calls)										
10 –100 k ft (1 – 3.3 km)	100 ft (1111)		– Phoneboo										
DC Current	100 11 (10 111)		Copper TIMS Option										
0 – 110 mA			Wideband Characteristics										
Longitudinal Balance			Range		Resolution	Accuracy							
28 – 70 dB	1 dB	±2 dB	Frequenc	v			<del></del>						
70 – 120 dB	1 dB	Indication only	- 10 kHz to	•		50 ppr	 n						
Calculated Balance	Amplitud			Jo pp.									
Power Influence (PI) – No	_ <del>////////////////////////////////////</del>		0.1 dB	+2 dB									
+45 to +120 dBr n	1 dB	±2 dB				±2 dB							
-45 to +30 dBm	1 dB	±2 dB		on 100 Ω, 120 Ω,									
Metallic Noise		<u>'</u>	Narrowband (VF) Characteristics										
+5 to +50 dBr n	1 dB	±2 dB	Frequenc	y									
-85 dBn to -40 dBm	1 dB	±2 dB	200 Hz to	10 kHz		50 ppr	n						
Calculated Balance			Amplitud	le									
28 to 95 dB	1 dB	±2 dB	_40 to +1	0 dBm	0.1 dB	±0.5 d	В						
Filters			50 to 100	dBr n	0.1 dB	±0.5 d	В						
IEEE 743 C-Message (dBr	nC), IEEE 743 3K F	lat (dBr n), O.41	Terminatio	on 100 Ω, 120 Ω,	135.O								
Psophometric (dBmP)				gy Filter Select									
Load Coil Counter				ADSL, ADSL2+, VI		DCI 12 MHz	\/D\$I_12_N/Hz						
up to 5 ±1				SL 17 MHz, VDSL									
Test Interface			– J-25K8, J-	138K8, J25K12, J-1									
Tip A – ring B			no filter, power influence										
Range	Δα	ruracy	Spectral Test										
0 to 30 k ft (0 to 10 km)					Technology filter selection								
Test Modes	Spectral Power Influence test												
OneCheck TDR	Set reference, show reference												
Standard		- Max hold											
SmartGain TDR	- Configura	ble external brid	ge										
In-home						dBm, d	dBm / Hz, dBr n						
OneCheck TDR			Span	Range		Resolution	Accuracy						
Features			Selection										
World view			Narrowba	and Frequency R	Range								
Peak hold			Power	0 Hz to 1.5 kHz	<u>z</u>	1.9 Hz	50 ppm						
QuickRange			influence										
Reference trace set, show,	save, load		POTS	0 Hz to 10 kHz	<u>.</u>	2.9 Hz	50 ppm						
Stress TDR			Wideban	Wideband Frequency Range									
Typical Test Case			ADSL2+	20.484 kHz to	2.2 MHz	1.078 KHz	50 ppm						
500 ft (150 m) bridged tap (6000 m)	o visible at 18 k ft	(5500 m) on a 20 k ft	VDSL 8 MHz	21.562 kHz to 7	7.5 MHz	2.156 KHz	50 ppm						
24 AWG cable/0.5 mm cab	ole		VDSL 12 MHz	21.562 kHz to 7.5 MHz		2.156 KHz	50 ppm						
Short Range	0.2.51.72	1.5: (0.2)	- VDSL	17.25 kHz to 17.	3 MHz	4.3125 KHz	50 ppm						
0 to 1000 ft (0 to 305 m)		1 ft (0.3 m)	_ 17 MHz	17.23 KHZ CO 17.	5 111112	1.5125 1(112	эо рртт						
TDR at VOP = 0.67 (AWG=	=24 or 0.5 mm)		– VDSL	17.25 kHz to 30	MHz	8.625 KHz	50 ppm						
UFED			30 MHz										
TDR helper			Custom ra	ange selection									
POTS			Amplitud	le									
Test Interface			- <u>·</u>	-80 dBm to 0	dBm	0.1 dB	±2 dB						
RJ11, tip A – ring B				-130 dBm/Hz		0.1 dB	±2 dB						
POTS Dialer			18	-40 dBm/Hz									
DTMF or pulse-dial mode			Viewable		0. ID								
Ring detect			_	-130 dBm to 3									
17 OneExpert				–160 dBm/Hz –20 dBm/Hz	to								

Narrowband and Wid	eband RX Ton	es and	Loss	Two-sided fault test								
Meter and list view				Results include fault resistance 1, fault resistance 2								
Configurable External B	ridge			UFED support								
Power level		dBm	, dBr n		Range	Accuracy						
Narrowband and Wid	eband Noise			Fault resistance (RF)	0 to 20 MΩ	•						
Technology filter selecti	ion			Loop resistance	0 to 7 kΩ							
Configurable external b				Resistance to fault (RTF)	RTS 100 Ω to							
Custom filter				. Resistance to radic (RTT)	999 Ω	strap (RTS)						
Noise power actual/mir	ise power actual/min/max dBm, dBr n				Mobile Device Application							
Wideband Impulse No	oise			iOS Support								
Technology filter selecti	ion			8.0 to 9.1								
Elapsed Time counter				StrataSync								
Threshold, +3 dB thresh	old, -3 dB thre	shold		•								
Configurable external b				Asset management								
Configurable dead time				Data management								
Timeline view		_	, dBr n, mV	General								
Counter view		dBm	, dBr n, mV	Power Supply								
Wideband Impulse No	oise Capture			Battery		i-ion internal rechargeable						
Technology filter selection						7.4 V nominaL voltage, 660						
Single and continuous capture				Operating time >4 hours								
Trigger threshold												
Time and frequency domain capture dBm, dBr n				Auto power down (adjustable)  AC line appration via outernal adoptor/car charger.								
Capture display		10%,	50%, 90%	AC line operation via external adapter/car charger  Connector:								
RFL Test Option				Connector								
 Resistive Fault Locato	r			DSL test module		8-pin modular (RJ45 type)						
Single and multiple gau				Ethernet	2	2 x 8-pin modular (RJ45)						
Temperature adjustmer				T/A, R/B, T1/A1, R1/B1 and	2	2 mm recessed banana						
	IL .			ground/Earth								
UFED support	L (DTC) I		C II (DTF) II I	POTS		8-pin modular (RJ45) and t A – ring B						
Results for distance to s short to fault (DSTF), re (RTF), fault resistance	sistance to sho	rt (RTS	s), resistance to fault	USB		2 x USB 2.0 client ports						
(IVII ), lault lesistance	Dange		Accuracy	Connectivity								
	Range		Accuracy	USB flash drive								
Fault resistance (RF)	0 to 20 MΩ	2		Remote operation								
_oop resistance	0 to 7 kΩ			Mobile device application								
Resistance to Fault (RTF)	RTS 1 Ω to 9	99 Ω	0.1% RTS $\pm$ 0.1 $\Omega$ $\pm$ RF/10M $\Omega$	Bluetooth								
KII)	RTS 100 Ω t	to	0.2% RTS ±0.1Ω	Standard		Bluetooth 2.1 + EDR, Bluetooth 4.0 ready						
K-Test	999 22		±RF/5MΩ	WiFi	I	,						
V-1621				Standard	8	302.11 b/g/n (2.4 GHz)						
				Audio Support								
				Speaker/microphone								
				Bluetooth headset								
				USB headset								
				Permissible Ambient Te								
				Nominal range of use		) to 50°C (32 to 122°F)						
				Storage and transport		-10 to 60°C (14 to 140°F)						
				Humidity								
				Operating humidity	1	0 to 90%						
				Water/Dust Ingress								
				Complies with IP54 Designed to comply with II								
				Display								

Physical

127 mm (5 in) diagonal color WVGA (800 x 480 pixels) backlit LCD with projected capacitive multitouch screen

# **Ordering Information**

The OneExpert can be ordered fully configured for high-end ADSL2+/VDSL2 /G.fast and copper test demands or scaled for specific needs and applications, such as all fiber only without copper.

Included Test Applications (all mainframes and package orders except n	oted differently below)
Copper on mainframe ONX-580	
TDR	
OneCheck Copper	
DVOM	
Opens	
Longitudinal balance	
Load coil	
POTS TDR	
Wiring Tools	
Wire map on mainframe ONX-580	
Hub flash	
Port discovery	
Ping tool	
IP Data Tests	
Web browser	
IP ping	
FTP/HTTP speed test	
WiFi	
Scan	
Access point	
Coax — SmartID¹	
Locate IDs	
Single-ended coax map	
Dual-ended coax map	
Whole home check	
StrataSync	
1-year asset management  Description	Part Number
Mainframe	Part Number
	ONLY FOO
OneExpert; ONX-580 <sup>2</sup>	ONX-580
OneExpert; ONX-580A <sup>2</sup>	ONX-580A
Battery	ONX580-BATTERY-48WH
AC universal power adapter	AC-CHARGER
Module	
OneExpert Broadcom 63168 (bonded ready) test module	ONX580-BDCM-DSL- BONDED
OneExpert Broadcom 63168 (VDSL, ADSL2+ ANX A/B) test module	ONX-BDCM-DSL-ANXAB
OneExpert cover module	ONX-COVER
Software Options	1
ADSL/VDSL bonding option for module ONX-BDCM-DSL-BONDED	ONX580-BONDED
G.fast option for module ONX-BDCM- GFAST	ONX580-GFAST
VDSL2 profile 35b option for module ONX-BDCM-GFAST	ONX580-V35B
Apple device connectivity	ONX580-APPLE-001
Bluetooth	ONX580-BLUETOOTH
HPNA	ONX580-BLOCTOOTT
	OIN/JOU-LIFINA

TrueSpeed	ONX-TRUESPEED
IP video	ONX580-IPVIDEO
VoIP	ONX-VOIP
MOS <sup>3</sup>	ONX-MOS
Resistive fault locator	ONX580-RFL
Transmission impairments and spectral <sup>4</sup>	ONX580-TIMS
Description	Part Number
Cables	
CAT5 cable, shielded, RJ45	CB-016994
Lineman dual pair DSL/copper, bed of nails clips	CB-008502
Lineman dual pair DSL/copper, telco clips	CB-008501
Single pair DSL/copper, T/R/GND – A/B/ Earth, bed of nails clips	CB-PAIR1-BON-GND
Single pair DSL/copper, T1/R1 – A1/B1, bed of nails	HSTDVOM-BON-YW-BL
Pair 1 DSL/copper cable 4 mm safety banana, T/R - A/B	HSTDVOM-4MM-RED-BLK
Pair 2 DSL/copper cable 4 mm safety banana, T1/R1 - A1/B1	HSTDVOM-4MM-YW-BL
Ground/earth lead — regular telco clip	HSTDVOMCLIPGREEN
Pair 1 DSL/copper WB2 4 mm safety banana, T/R/GND - A/B/Earth	CB-00686
Pair 2 DSL/copper WB2 4 mm safety banana, T1/R1 - A1/B1	CB-00688
Telco clip package for 4 mm banana	CB-CLIPS
Spectral monitor cable	CB-SPE-MON
SmartID USB cable 6 ft	SMARTID-USBCABLE-6FT
SmartID USB cable 3 ft	SMARTID-USBCABLE-3FT
Accessories	
Large carrying case	CC-034601
Large carrying case Small carrying case	CC-034601 CC-CARRYING-CASE-SMALL
Small carrying case	CC-CARRYING-CASE-SMALL
Small carrying case Test Module case	CC-CARRYING-CASE-SMALL CC-MODULE-CASE
Small carrying case	CC-CARRYING-CASE-SMALL CC-MODULE-CASE AC-GLOVE
Small carrying case Test Module case Soft glove Strand hook	CC-CARRYING-CASE-SMALL CC-MODULE-CASE AC-GLOVE HST-000-098-01
Small carrying case Test Module case Soft glove Strand hook Hand strap	CC-CARRYING-CASE-SMALL CC-MODULE-CASE AC-GLOVE HST-000-098-01 AC-HANDSTRAP
Small carrying case Test Module case Soft glove Strand hook Hand strap Shoulder strap	CC-CARRYING-CASE-SMALL CC-MODULE-CASE AC-GLOVE HST-000-098-01 AC-HANDSTRAP AC-005101
Small carrying case Test Module case Soft glove Strand hook Hand strap Shoulder strap Car adapter	CC-CARRYING-CASE-SMALL CC-MODULE-CASE AC-GLOVE HST-000-098-01 AC-HANDSTRAP AC-005101 AC-CAR-CHARGER
Small carrying case Test Module case Soft glove Strand hook Hand strap Shoulder strap Car adapter USB headset	CC-CARRYING-CASE-SMALL CC-MODULE-CASE AC-GLOVE HST-000-098-01 AC-HANDSTRAP AC-005101 AC-CAR-CHARGER CUSB-HEADSET
Small carrying case Test Module case Soft glove Strand hook Hand strap Shoulder strap Car adapter USB headset Bluetooth headset	CC-CARRYING-CASE-SMALL CC-MODULE-CASE AC-GLOVE HST-000-098-01 AC-HANDSTRAP AC-005101 AC-CAR-CHARGER CUSB-HEADSET AC-BLUETOOTH-HEADSET
Small carrying case Test Module case Soft glove Strand hook Hand strap Shoulder strap Car adapter USB headset Bluetooth headset SmartID Plus incl. micro USB cable	CC-CARRYING-CASE-SMALL CC-MODULE-CASE AC-GLOVE HST-000-098-01 AC-HANDSTRAP AC-005101 AC-CAR-CHARGER CUSB-HEADSET AC-BLUETOOTH-HEADSET SMARTID-PLUS-1PC-TELCO
Small carrying case Test Module case Soft glove Strand hook Hand strap Shoulder strap Car adapter USB headset Bluetooth headset SmartID Plus incl. micro USB cable SmartID Plus 1 unit	CC-CARRYING-CASE-SMALL CC-MODULE-CASE AC-GLOVE HST-000-098-01 AC-HANDSTRAP AC-005101 AC-CAR-CHARGER CUSB-HEADSET AC-BLUETOOTH-HEADSET SMARTID-PLUS-IPC-TELCO SMARTID-PLUS_IPC
Small carrying case Test Module case Soft glove Strand hook Hand strap Shoulder strap Car adapter USB headset Bluetooth headset SmartID Plus incl. micro USB cable SmartID Plus 1 unit SmartID, 6 units	CC-CARRYING-CASE-SMALL CC-MODULE-CASE AC-GLOVE HST-000-098-01 AC-HANDSTRAP AC-005101 AC-CAR-CHARGER CUSB-HEADSET AC-BLUETOOTH-HEADSET SMARTID-PLUS-1PC-TELCO SMARTID-PLUS_1PC SMARTID-6PC-TELCO-KIT
Small carrying case Test Module case Soft glove Strand hook Hand strap Shoulder strap Car adapter USB headset Bluetooth headset SmartID Plus incl. micro USB cable SmartID Plus 1 unit SmartID, 6 units SmartID accessory kit	CC-CARRYING-CASE-SMALL CC-MODULE-CASE AC-GLOVE HST-000-098-01 AC-HANDSTRAP AC-005101 AC-CAR-CHARGER CUSB-HEADSET AC-BLUETOOTH-HEADSET SMARTID-PLUS-1PC-TELCO SMARTID-PLUS_1PC SMARTID-6PC-TELCO-KIT SMARTID-ACCKIT-TELCO
Small carrying case Test Module case Soft glove Strand hook Hand strap Shoulder strap Car adapter USB headset Bluetooth headset SmartID Plus incl. micro USB cable SmartID Plus 1 unit SmartID, 6 units SmartID accessory kit Wire mapping smart remote; RJ11, RJ45 UFEDIIB bonded far end device with	CC-CARRYING-CASE-SMALL CC-MODULE-CASE AC-GLOVE HST-000-098-01 AC-HANDSTRAP AC-005101 AC-CAR-CHARGER CUSB-HEADSET AC-BLUETOOTH-HEADSET SMARTID-PLUS-1PC-TELCO SMARTID-PLUS_1PC SMARTID-6PC-TELCO-KIT
Small carrying case Test Module case Soft glove Strand hook Hand strap Shoulder strap Car adapter USB headset Bluetooth headset SmartID Plus incl. micro USB cable SmartID Plus 1 unit SmartID, 6 units SmartID accessory kit Wire mapping smart remote; RJ11, RJ45 UFEDIIB bonded far end device with standard accessories	CC-CARRYING-CASE-SMALL CC-MODULE-CASE AC-GLOVE HST-000-098-01 AC-HANDSTRAP AC-005101 AC-CAR-CHARGER CUSB-HEADSET AC-BLUETOOTH-HEADSET SMARTID-PLUS-IPC-TELCO SMARTID_PLUS_IPC SMARTID-6PC-TELCO-KIT SMARTID-ACCKIT-TELCO AC-WIREMAP-REMOTE UFEDIIB-PKG-1
Small carrying case Test Module case Soft glove Strand hook Hand strap Shoulder strap Car adapter USB headset Bluetooth headset SmartID Plus incl. micro USB cable SmartID Plus 1 unit SmartID, 6 units SmartID accessory kit Wire mapping smart remote; RJ11, RJ45 UFEDIIB bonded far end device with standard accessories SDI-100 WAND	CC-CARRYING-CASE-SMALL CC-MODULE-CASE AC-GLOVE HST-000-098-01 AC-HANDSTRAP AC-005101 AC-CAR-CHARGER CUSB-HEADSET AC-BLUETOOTH-HEADSET SMARTID-PLUS-IPC-TELCO SMARTID-PLUS_IPC SMARTID-ACCKIT-TELCO AC-WIREMAP-REMOTE UFEDIIB-PKG-1 SDI-100
Small carrying case Test Module case Soft glove Strand hook Hand strap Shoulder strap Car adapter USB headset Bluetooth headset SmartID Plus incl. micro USB cable SmartID Plus 1 unit SmartID, 6 units SmartID accessory kit Wire mapping smart remote; RJ11, RJ45 UFEDIIB bonded far end device with standard accessories SDI-100 WAND MP-60 – USB optical power meter	CC-CARRYING-CASE-SMALL CC-MODULE-CASE AC-GLOVE HST-000-098-01 AC-HANDSTRAP AC-005101 AC-CAR-CHARGER CUSB-HEADSET AC-BLUETOOTH-HEADSET SMARTID-PLUS-1PC-TELCO SMARTID-PLUS_1PC SMARTID-ACCKIT-TELCO AC-WIREMAP-REMOTE UFEDIIB-PKG-1 SDI-100 MP-60A
Small carrying case Test Module case Soft glove Strand hook Hand strap Shoulder strap Car adapter USB headset Bluetooth headset SmartID Plus incl. micro USB cable SmartID Plus 1 unit SmartID, 6 units SmartID accessory kit Wire mapping smart remote; RJ11, RJ45 UFEDIIB bonded far end device with standard accessories SDI-100 WAND MP-60 – USB optical power meter P5000i – USB fiber scope	CC-CARRYING-CASE-SMALL CC-MODULE-CASE AC-GLOVE HST-000-098-01 AC-HANDSTRAP AC-005101 AC-CAR-CHARGER CUSB-HEADSET AC-BLUETOOTH-HEADSET SMARTID-PLUS-IPC-TELCO SMARTID-PLUS_IPC SMARTID-ACCKIT-TELCO AC-WIREMAP-REMOTE UFEDIIB-PKG-1 SDI-100
Small carrying case Test Module case Soft glove Strand hook Hand strap Shoulder strap Car adapter USB headset Bluetooth headset SmartID Plus incl. micro USB cable SmartID Plus 1 unit SmartID, 6 units SmartID accessory kit Wire mapping smart remote; RJ11, RJ45 UFEDIIB bonded far end device with standard accessories SDI-100 WAND MP-60 – USB optical power meter P5000i – USB fiber scope Wifi Advisor	CC-CARRYING-CASE-SMALL CC-MODULE-CASE AC-GLOVE HST-000-098-01 AC-HANDSTRAP AC-005101 AC-CAR-CHARGER CUSB-HEADSET AC-BLUETOOTH-HEADSET SMARTID-PLUS-1PC-TELCO SMARTID-PLUS-1PC SMARTID-ACCKIT-TELCO AC-WIREMAP-REMOTE UFEDIIB-PKG-1 SDI-100 MP-60A FBP-P50001
Small carrying case Test Module case Soft glove Strand hook Hand strap Shoulder strap Car adapter USB headset Bluetooth headset SmartID Plus incl. micro USB cable SmartID Plus 1 unit SmartID, 6 units SmartID accessory kit Wire mapping smart remote; RJ11, RJ45 UFEDIIB bonded far end device with standard accessories SDI-100 WAND MP-60 – USB optical power meter P5000i – USB fiber scope Wifi Advisor Wifi Advisor Basic Package	CC-CARRYING-CASE-SMALL CC-MODULE-CASE AC-GLOVE HST-000-098-01 AC-HANDSTRAP AC-005101 AC-CAR-CHARGER CUSB-HEADSET AC-BLUETOOTH-HEADSET SMARTID-PLUS-1PC-TELCO SMARTID-PLUS-1PC SMARTID-ACCKIT-TELCO AC-WIREMAP-REMOTE UFEDIIB-PKG-1 SDI-100 MP-60A FBP-P50001
Small carrying case Test Module case Soft glove Strand hook Hand strap Shoulder strap Car adapter USB headset Bluetooth headset SmartID Plus incl. micro USB cable SmartID Plus 1 unit SmartID, 6 units SmartID accessory kit Wire mapping smart remote; RJ11, RJ45 UFEDIIB bonded far end device with standard accessories SDI-100 WAND MP-60 – USB optical power meter P5000i – USB fiber scope Wifi Advisor Wifi Advisor Basic Package	CC-CARRYING-CASE-SMALL CC-MODULE-CASE AC-GLOVE HST-000-098-01 AC-HANDSTRAP AC-005101 AC-CAR-CHARGER CUSB-HEADSET AC-BLUETOOTH-HEADSET SMARTID-PLUS-1PC-TELCO SMARTID-PLUS-1PC SMARTID-ACCKIT-TELCO AC-WIREMAP-REMOTE UFEDIIB-PKG-1 SDI-100 MP-60A FBP-P50001
Small carrying case Test Module case Soft glove Strand hook Hand strap Shoulder strap Car adapter USB headset Bluetooth headset SmartID Plus incl. micro USB cable SmartID Plus 1 unit SmartID, 6 units SmartID accessory kit Wire mapping smart remote; RJ11, RJ45 UFEDIIB bonded far end device with standard accessories SDI-100 WAND MP-60 – USB optical power meter P5000i – USB fiber scope Wifi Advisor Wifi Advisor Basic Package WiFi Advisor Installer Package Services and Support Plans	CC-CARRYING-CASE-SMALL CC-MODULE-CASE AC-GLOVE HST-000-098-01 AC-HANDSTRAP AC-005101 AC-CAR-CHARGER CUSB-HEADSET AC-BLUETOOTH-HEADSET SMARTID-PLUS-1PC-TELCO SMARTID-PLUS-1PC SMARTID-ACCKIT-TELCO AC-WIREMAP-REMOTE UFEDIIB-PKG-1 SDI-100 MP-60A FBP-P50001 WFED300AC-1PC WFED300AC-2PC
Small carrying case Test Module case Soft glove Strand hook Hand strap Shoulder strap Car adapter USB headset Bluetooth headset SmartID Plus incl. micro USB cable SmartID Plus 1 unit SmartID, 6 units SmartID accessory kit Wire mapping smart remote; RJ11, RJ45 UFEDIIB bonded far end device with standard accessories SDI-100 WAND MP-60 – USB optical power meter P5000i – USB fiber scope Wifi Advisor Wifi Advisor Basic Package WiFi Advisor Installer Package Services and Support Plans Bronze Support Plan 5 years	CC-CARRYING-CASE-SMALL CC-MODULE-CASE AC-GLOVE HST-000-098-01 AC-HANDSTRAP AC-005101 AC-CAR-CHARGER CUSB-HEADSET AC-BLUETOOTH-HEADSET SMARTID-PLUS-1PC-TELCO SMARTID-PLUS-1PC SMARTID-ACCKIT-TELCO AC-WIREMAP-REMOTE UFEDIIB-PKG-1 SDI-100 MP-60A FBP-P50001 WFED300AC-1PC WFED300AC-2PC
Small carrying case Test Module case Soft glove Strand hook Hand strap Shoulder strap Car adapter USB headset Bluetooth headset SmartID Plus incl. micro USB cable SmartID Plus 1 unit SmartID, 6 units SmartID accessory kit Wire mapping smart remote; RJ11, RJ45 UFEDIIB bonded far end device with standard accessories SDI-100 WAND MP-60 – USB optical power meter P5000i – USB fiber scope Wifi Advisor Wifi Advisor Basic Package WiFi Advisor Installer Package Services and Support Plans	CC-CARRYING-CASE-SMALL CC-MODULE-CASE AC-GLOVE HST-000-098-01 AC-HANDSTRAP AC-005101 AC-CAR-CHARGER CUSB-HEADSET AC-BLUETOOTH-HEADSET SMARTID-PLUS-1PC-TELCO SMARTID-PLUS-1PC SMARTID-ACCKIT-TELCO AC-WIREMAP-REMOTE UFEDIIB-PKG-1 SDI-100 MP-60A FBP-P50001 WFED300AC-1PC WFED300AC-2PC

- Requires SmartID and SmartID Plus to be ordered separately.
- Includes test applications as specified above. Requires selection of battery, AC universal power adapter, and power cord.
- 3. Requires VoIP software option.
- 4. Enables copper RX tones, spectral, WB noise, wideband impulse noise, wideband impulse noise capture.

# **Packages**

	Test Module		Test Module Software Options					Test Cables						Pro	bes	
Package Description	ONX580-BDCM- DSL-BONDED	ONX-BDCM- DSL-ANXAB	ONX-COVER	DSL Bonded	RFL	TIMS	5-leads BON	3-leads BON	2-leads 4 mm banana + earth telco	3-leads WB2 4 mm banana	CB-CLIPS	CAT-5	Wire Map Remote	UFED	Part Number	
ONX-580 DSL bonded standard	✓			✓			✓								ONX580-DSL-BONDED-P1	
ONX-580 DSL bonded advanced	✓			✓	✓	✓	✓								ONX580-DSL-BONDED-P2	
ONX-580 DSL bonded complete	✓			✓	✓	✓	✓							✓	ONX580-DSL-BONDED-P3	
ONX-580 DSL bonded home standard	✓			✓			✓					✓	✓		ONX580-DSL-HOME-P4	
ONX-580 DSL bonded home advanced	✓			✓	✓	✓	✓					✓	✓		ONX580-DSL-HOME-P5	
ONX-580 DSL bonded home complete	✓			✓	✓	✓	✓					✓	✓	<b>✓</b>	ONX580-DSL-HOME-P6	
ONX-580 DSL standard	<b>✓</b>								✓		✓	✓	✓		ONX580-DSL-P7	
ONX-580 DSL advanced	✓				✓	✓			✓		✓	✓	✓		ONX580-DSL-P8	
ONX-580 DSL complete	<b>✓</b>				✓	<b>✓</b>			✓		✓	✓	✓	✓	ONX580-DSL-P9	
ONX-580 DSL ANX-A-B standard		<b>✓</b>							✓		✓	✓	✓		ONX580-DSL-ANXAB-P14	
ONX-580 DSL ANX-A-B advanced		✓			✓	✓			✓		✓	✓	✓		ONX580-DSL-ANXAB-P15	
ONX-580 DSL ANX-A-B complete		✓			✓	✓			<b>√</b>		<b>✓</b>	✓	✓	✓	ONX580-DSL-ANXAB-P16	
ONX-580 DSL ANX-A-B-30 MHz advanced package		<b>✓</b>				<b>√</b>				<b>√</b>	✓	✓	✓		ONX580-DSL-ANXAB-P18	
ONX-580 Copper BON Standard			✓					✓					✓		ONX580-Copper-BON-P20	
ONX-580 Copper (4mm) Standard			✓						<b>✓</b>		<b>√</b>		✓		ONX580-Copper-P23	



5 leads BON and 3-leads BON (Red, Black, Green)



2-leads 4mm banana + earth telco





CB-CLIPS



CAT-5



SmartRemote/ Wire Map Remote

# **Standard Equipment**

All packages include ONX-580 mainframe, battery, AC universal power adapter, glove, handstrap, large carrying case, and strand hook.













Contact Us

**+1 844 GO VIAVI** (+1 844 468 4284)

To reach the Viavi office nearest you, visit viavisolutions.com/contacts.

© 2016 Viavi Solutions Inc. Product specifications and descriptions in this document are subject to change without notice. oneexpert-ds-cab-tm-ae 30175818 907 0616